
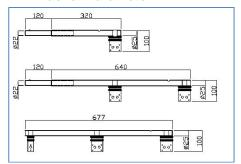
XMOZU Hanging Bracket Specification

Design for hanging installation,XMOZU hanging installation bracket is advantage on self R&D carbon fiber material,which is perfect on stretch resistance,ensure the security of hanging.Light weight confirm the slim and light of led display.


Packing items



■ Bracket Parameter



1. Carbon Fiber Tube length:677mm,640mm,320mm




2. Wide carbon fiber board length:960mm,640mm,320mm




- 3. Narrow carbon fiber board length:960mm,640mm,320mm
- 4. Weight=1.2KG/m²

Bracket Installation

1. Connecting tubes and lock with position column



2. Fix hanging ring on carbon fiber tube



- 3. Please fix 8 shapes QQ tube clip on carbon fiber tube
- 4.Fix switch over board on 8 shaped QQ tube clip




5. Fix carbon fiber board on switch over board with cross-screw



- 6.If for extending the length, you can use board connector to connect more boards.
- 7.Fix the hook on the truss and connect hanging ring through stainless steel rope

■ Screen Installation



1.Fix XMOZU panel on carbon fiber board with black POM gasket (integrated with screws.)