LED Smart Display




SHENZHEN XMOZU DISPLAY CO.,LTD Hotline: 400-666-9216

XMOZU I Series

T6-0

6.66mm pixel pitch, Outdoor Smart LED Display





About I6-0

16-O is an intelligent, modular splicing LED display. There are power and lamp board in one module(3 in 1--lamp, drive and system). X4-i is light and thin with single signal line which is easy for splicing.

I6-O is a civilian intelligent DIY product which can be controlled by mobile phone and tablet.

Product Advantages

DIY splicing freely

It meets the demand for DIY modules of end clients, and can splice various models easily like the children play toy bricks ,making LED display really step into commercial or civil market.

Smart, mobile phone controls

I6-O is already a terminal product. Users don't have to bother to study technology of it. With goodish APP from YDEA, the display can be easily controlled and played by mobile phone or tablet.

Front-maintenance with spring structure I6-O is designed with simplified installation structure, matched with only one cable. i6 is mounted to the fixed bracket, which only needs the push from your

Light and thin. Lamp board, system and drive are integrated into one module(3 in 1)

hands, then installation and maintenance can be completed.

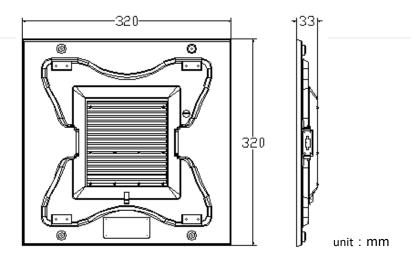
I6-O integrates power, lamp board, drive and system into one module, which makes the size of the module to be only 320*320mm. And the weight is only 1.55Kg.



SHENZHEN XMOZU DISPLAY CO.,LTD Hotline: 400-666-9216

parameter

1. Unit size



2. Technology parameter

I 6-O	
Pixel pitch (mm)	6.66
Pixel density (dot)	2304
Module size (mm)	320 ×320 ×33
Module pixel (dot)	48×48
Pixel configuration	1R1G1B
LED encapsulation	SMD2727
Brightness (CD/m²)	≥5000
Luminous efficiency	≥82%
Angle of view	120°
Contrast ratio	3000:1
Gray level(bits)	14
Scanning mode	1/6
Refresh frequency	3840
Repetition frequency	60
Maintenance mode	Front/ Back maintenance
Control mode	Synchronous and asynchronous control
Splicing module	1*1、1*2、1*3
IP grade	IP65
Working voltage(VAC)	100/240
Max consumption	60
Working environment(C°)	-30~55
Weight (Kg/Pcs)	1.55

Call: 0755-8658 6287 Fax: 0755-8658 6224

Website: www.xmozu.com



LED Smart Display


SHENZHEN XMOZU DISPLAY CO.,LTD Hotline: 400-666-9216

Installation

Hanging Installation Procedure







1. Hanging Tube and panel Assembling

2.Splice i6-O Panel;

3.Connect Power&Signal 2 in 1 cable ;

4. Hanging screen ;

2

Front Maintenance Installation Procedure



1.Fix Front maintenance frame on wall ;



2.Press to install



3.Connect Power&Signal 2
in 1 cable ;



4. Fix screen on wall;



5. Front maintenance screen;

3 Simple fixed Installation Procedure



1. Splice i6-O panel ;



Connect Power&Signal
 in 1 cable ;



3. Fix screen on wall;

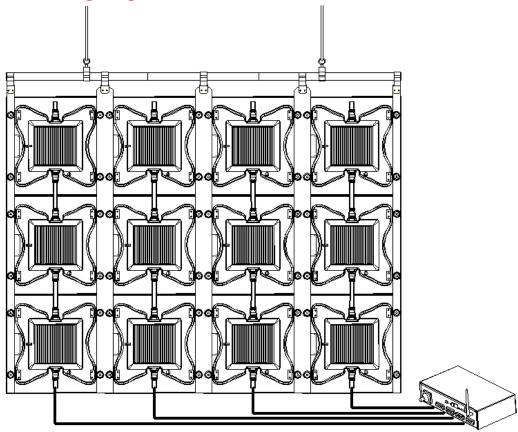
Call: 0755-8658 6287 Fax: 0755-8658 6224

Website: www.xmozu.com



SHENZHEN XMOZU DISPLAY CO.,LTD Hotline: 400-666-9216

Data connecting diagram



Power&Signal 2 in 1 cable

Wifi Media player -MPT

Produced in: 22nd Dec. 2016

Will not advice when parameter adjusted.

Please enter www.xmozu.com for last product information.

Call: 0755-8658 6287 Fax: 0755-8658 6224

Website: www.xmozu.com