# Jade Screen Series

Create a more Valuable Urban Advertising Media











## **Key Features**

### 82% Transparency

Very see-through, without any change of architectural appearance and transparency of glass wall, make ad emerge into building and life.



#### Smart control

Smart control by mobile APP, wireless data transmission, screen+ data cloud + APP, WIFI connection.




### Wider advertising Scope | viewing angle 120°

YIPLED Jade Screen delivers awe-inspiring picture quality across the entire screen, even from wide viewing angles.



### Modularized | DIY design

Any size screen combination flexible, no steel structure, no complicated installation, easy and convenient.



### High brightness | 5500cd/m²

still visible clearly under strong light.





## Jade Screen Series

## Create a more Valuable Urban Advertising Media



### Screen Size

1000 × 500, 500 × 500

## **Application Scenarios**

Glass wall, large indoor space

## Jade Screen Series

· Transparency: 82%

· Brightness: 5500cd/m²

· Depth: 21mm

· Viewing Angle: 120°



Modularized



120° Wide Viewing Angle



Simple Colorful

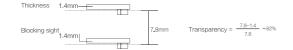


New Configuration

## Other Features

### Super(or ultra) transparent

More than 82% transparency, the highest transparency in led screen industry.



### High contrast ratio

High contrast ratio 1500:1, stunning color, dynamicimage and eye-catching.



#### Smart

Smart control by mobile APP, wireless data transmission, screen+data cloud+APP, WIFI connection.





### High refresh rate

High refresh rate: in the ind–ustry, the minimum pixel pitch ( able to mass production ) 3mm,  $\,$  3840HZ refresh rate.

3840HZ



60H2

### Simple

No complicated installation, No steel structure, fast positioning and fast installation, convenient and quick maintenance.



### **New Configuration**


The shape innovation of static glass, new screen displaying, new advertising type.



## Dimensions (unit:mm)

1000 × 500 × 73/ 7 Kg








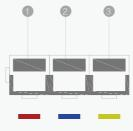
500 × 500 × 73 / 4.25 Kg







# Connectivity



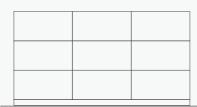


# 2 Types of Installation



Hang

Floor stand



## Specifications

Size (mm)	1000X 500		500X 500	1000X 500	500X 500
Model	J3			J10	
	-R1000	-L1000	-L500	-R1000	-L500
Pixel Pitch (mm)	3.9 × 7.8			10.4 x 10.4	
Pixel Density (dot/m²)	32768			9216	
Module Resolution (dot)	256 X	256 X 64		96 X 48	48 X 48
LED Type	SMD 3 in 1			SMD 3 in 1	
Brightness (cd/m²)	5500			5000	
Transparency	82%			87%	
Viewing Angle	120			120	
Grey Level	14bits			14bits	
Scan Mode	1/4			1/2	
Refesh Rate (Hz)	3840			3840	
Frame Frequency (Hz)	60			60	
Avg.Power Consumption(W/ m²)	240			300	
Max.Power Consumption(W/ m²)	800			800	
Maintenance	Back			Back	
IP	IP42			IP42	
Working Temp	-20-50℃			-20~50°C	
Weight (kg/ m²)	14		17	13	16

# System topology

